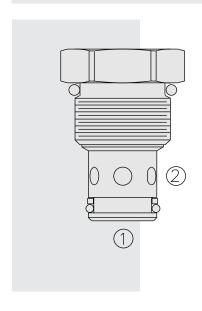
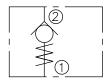
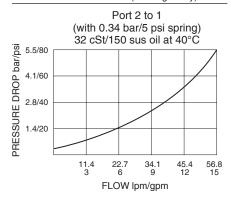
CV10-24 Check Valve



ISO SYMBOL



PERFORMANCE (Cartridge Only)



DESCRIPTION

A screw-in, cartridge-style, hydraulic check valve for use as a blocking or load-holding device.

OPERATION

The **CV10-24** allows flow passage from 2 to 1, while blocking flow from 1 to 2. The cartridge has a fully guided check which is spring-biased closed until sufficient pressure is applied at 2 to open to 1.

FEATURES

- Low check mass for anti-cavitation applications.
- Hardened seat for long life and low leakage.
- Optional bias springs for back-pressure application flexibility.
- Industry common cavity.

RATINGS

Operating Pressure: 240 bar (3500 psi)

Flow: See Performance Chart

Internal Leakage: 0.25 ml/minute (5 drops/minute) max. at 241 bar (3500 psi)

Crack Pressure Defined: Gauge psi evident at 2 at 16.4 cc/minute (1 cu. in./minute)

attained at 1

Standard Bias Springs at Crack: 0.35 bar (5 psi); 1.7 bar (25 psi); 3.8 bar(55 psi) Temperature: -40° to 120° C (-40°F to 250° F with Buna N seals; -35°C to 204° C

(-31°F to 400°F) with Viton seals

Filtration: See page 9.010.1

Fluids: Mineral-based or synthetics with lubricating properties at viscosities of 7.4 to 420 cSt (50 to 2000 sus); See Temperature and Oil Viscosity, page 9.060.1

Installation: No restrictions; See page 9.020.1

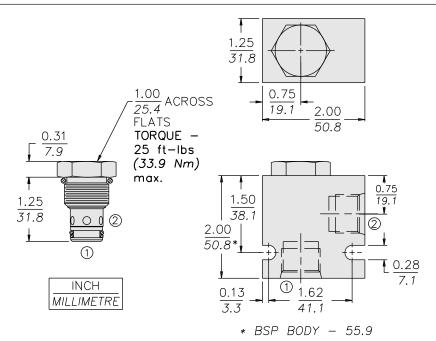
Cavity: VC10-2; See page 9.110.1

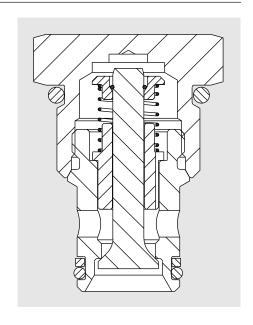
Cavity Tool: CT10-2XX; See page 8.600.1 Seal Kits: SK10-2X-B; See page 8.650.1



CV10-24

DIMENSIONS



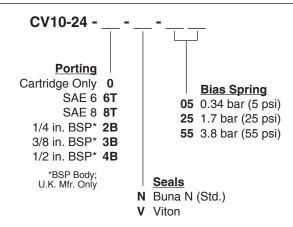


MATERIALS

Cartridge: Weight: 0.9 kg. (0.20 lbs.)
Steel with hardened work surfaces.
Zinc-plated exposed surfaces.
Buna N O-rings and polyester
elastomer back-ups standard.

Standard Ported Body: Weight: 0.16 kg. (0.35 lbs.); Anodized highstrength 6061 T6 aluminum alloy, rated to 240 bar (3500 psi). Ductile iron bodies available; dimensions may differ. See page 8.010.1

TO ORDER



∰°HYDRAFORCE.com 4.040.2